

HOLIDAY HOMEWORK

Keep your child's brain active over break without them knowing they're doing

GRADE - V



ENGLISH



"Magazine" refers to a collection of written articles. The students of **Grade 5** will make a magazine. The magazine should have maximum ten pages of **A4** size on **five** given topics. It should also have one front page, one index page and one back page. The students have to decorate the front and back pages colorfully and creatively. Give a name to your magazine and write the topics in the index page with page numbers. The page numbers should be given at the **bottom** of each page along with a quote or proverb of your choice. The write-ups should be done on **single side** of each page.

Following are the parameters of assessment - content, creativity, presentation, accuracy and organization of the thoughts:

TOPIC	DESCRIPTION
1.Short story (2 pages)	Write a short story (200-250 words) based on the theme 'Honesty is the best policy' or 'Where there is a will there is a way'.
2. Comic Strip (1 page)	An illustration of your favourite cartoon character. (minimum 6 frames and maximum 10 frames)
3. Poster Making (1 page)	Make a poster with a message that you would like to spread in your society. (for example Save Girl child, Save Trees, Child labour etc.)
4. Paragraph (2 pages)	https://sites.google.com/dpshyderabad.com/ primarylibrary/home?authuser=0 Using the link above read the stories and write a paragraph (80-100) about your favourite character.
5. Miscellaneous page (1 page)	A creative assortment of favourite recipe/ idioms/ jokes/ anecdotes/ scientific/ your own poem/ quizzes/ current affairs.

2nd LANGUAGE HINDI

Learn poem 'uthodharakeamarsaputon' (lesson-1) from text book for recitation. Evaluation will be done on the basis of pronunciation, expression and meaning.

2nd LANGUAGE TELUGU

పాఠం - మహాభారత నీతిలోని మొదటి రెండు పద్య భావాలకు సంబంధించి మీకు జరిగిన లేక చూసిన సంఘటనలను వివరించి రాయండి. In N.B.

MATHEMATICS

<u>General Instructions for Students</u>: Students have to submit the Holiday Home work in the form of a booklet. Please come up with a good title for the same and also decorate the first page. Holiday homework will be assessed based on **Presentation and Conceptual understanding.**

1. Lattice Method

Multiply using Lattice method (Lattice multiplication, is a method of multiplication that uses a lattice to multiply two multi-digit numbers).

- a) 326 × 457
- b) 3215 × 7136
- c) 4672 × 3486

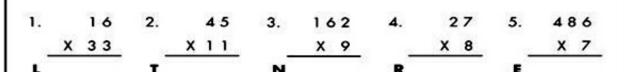
Note: Multiplication process to be done in coloured sheets

2. Crack the Puzzle

Math-Solving multiplication problems

Multiplication Stations

That rat B.F. Skinny can be annoying sometimes, but very useful. He gave me a note (in code, of course) telling me where Dr. X has hidden his plans. To decode the note, we have to solve each multiplication problem then write the letters of the answers.



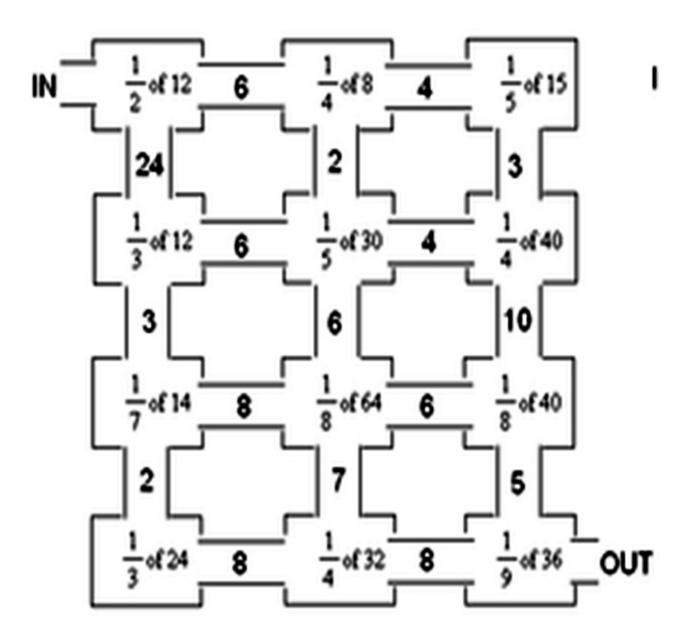
DR. X HAS HIDDEN HIS PLANS IN A LOCKER AT THE

216 3140 2745 528 216 1533 3140 3534 546 495 3140 495 2745 1533 1458



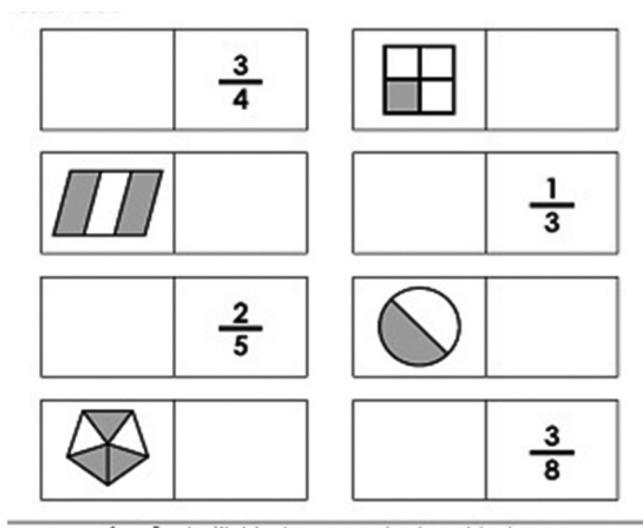
Oh, big help, B.F.! Which locker? Wait! There's one more message. The locker number is the answer of the letter that was not used to solve the puzzle. I've got it—have you?


3. Find me a way out!!!

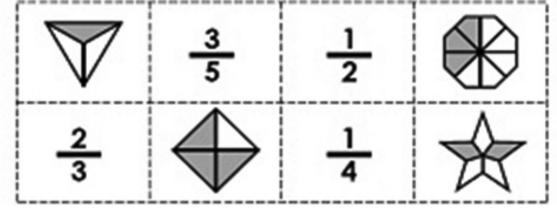


4. Cut Cut Cut!!!

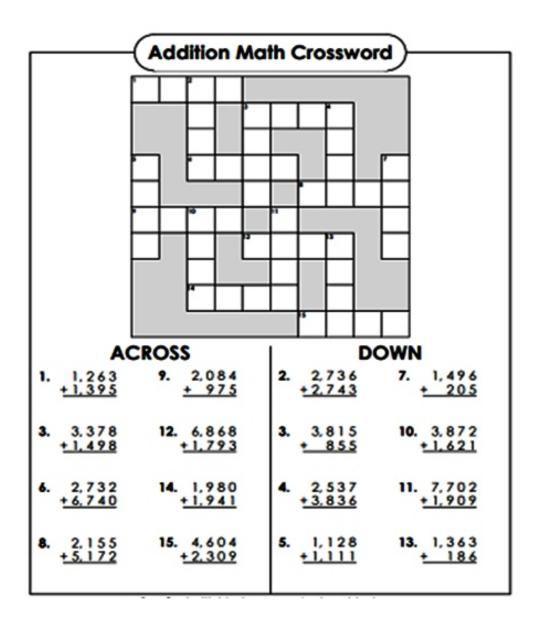
Cut out the fraction tiles of the bottom of the page. Give them into the box with the correct fraction match.







5. Math is Fun...



6. Math Treasure Hunt

Find all of the following in Magazines or Newspapers dated 10 April to 10 May. Cut them out and paste in an A4 sized coloured sheets

- A number written in word form(5nos)
- A table of data(2 nos)
- A bar graph(2 min)
- Several polygons(Maximum 5)
- Fractions (5 nos.)
- A number greater than ten lakh(2nos.)
- Time(12 hour and 24 hour)(2 each)
- Temperature(3 nos)



SCIENCE



1. We know the different ways in which plants reproduce. Now, in your vacation grow a plant using any method (through seed, stem, root). Click your photograph along with the plant growing and paste in **A4 size paper**. You can use your own creative ways of showing your plants growth.

Please note you have to click minimum 3 or maximum 4 photograph showing the stages of growth of the plant (Click photograph after every 10 days.)

2. Visit a nearby nursery and find out another method of vegetative propagation. Paste the pictures of your visit.

Assessment parameters

Parameter	Marks Allotted
1.Concept/Viva	2m
2.Presentation	2m
3.Timely Submission	1m

SOCIAL STUDIES



Eye Witness Report:

Imagine that you are a young boy or a girl who witnessed the following incidents. Write an Eye Witness Report (in the form of a story with Dialogues, based on the content given in the websites) on **Any 2** of the links given below:

- 1. Rani Laxmibai: https://youtu.be/D-xds_O-dos
- 2. Mangal Pandey: https://youtu.be/5bdMD-aiEUY
- 3. Bhagat Singh: https://youtu.be/ihHDNUJbUsw
- 4. Mahatma Gandhi:https://youtu.be/G1_Dm1ZjRAM

The Report must be based on the given guidelines:

- 1. Active years (Period in which they led the struggle)
- 2. Contribution in the freedom struggle movement
- 3. Any one slogan given by them.
- 4. If any of these leaders would be alive today, what do you think they would feel about the condition of the motherland?

Note:

- The report has to be written on A4 Sheet coloured paper only.
- · Paste relevant pictures.
- Be creative
- The Report will be judged on the parameters given below:
 - Narration
 - Opening Paragraph
 - Dialogues
 - Accuracy of facts.